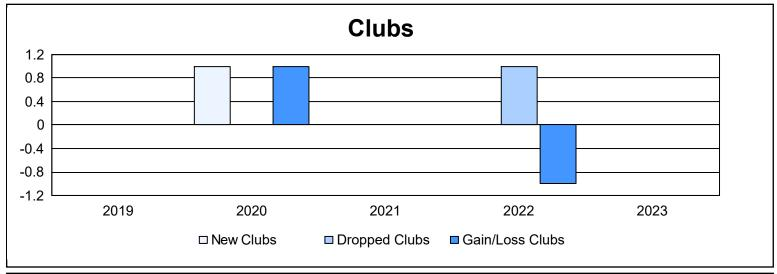
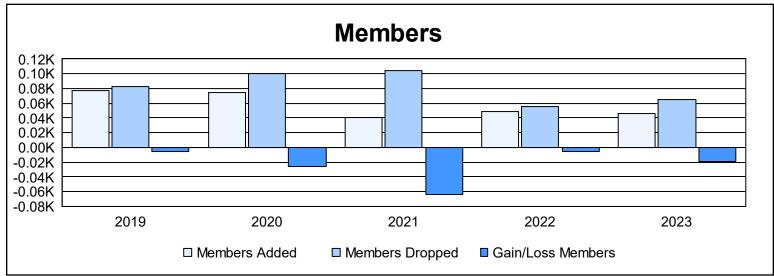
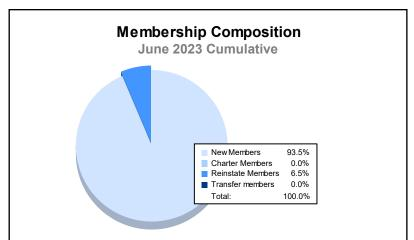
District 8 L

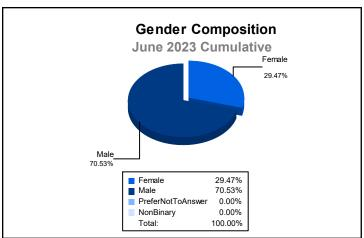
As of June 2023 Cumulative

Year	New Clubs	Dropped Clubs	Gain/ Loss Clubs	New Members	Charter Members	Reinstate Members	Transfer Members	Total Member Added	Total Members Dropped	Gain/ Loss Members
2018-2019	0	0	0	75	0	1	1	77	83	-6
2019-2020	1	0	1	46	24	2	2	74	100	-26
2020-2021	0	0	0	38	0	3	0	41	105	-64
2021-2022	0	1	-1	44	0	3	2	49	55	-6
2022-2023	0	0	0	43	0	3	0	46	65	-19
Average	0	0	0	49	5	2	1	57	82	-24









MBR0065 Page 2 of 2 5/10/2024 0:27:12PM